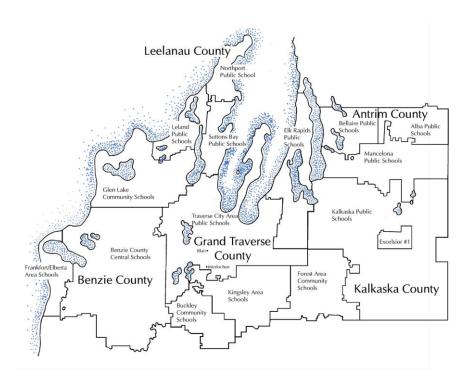


## Regional Special Education Millage

### **Agenda**

- Overview of North Ed
- Special Education
- What is the proposal?
- Why is this millage needed?
- What would it do?
- What is the local impact?







#### **Overview**

- Northwest Education Services (North Ed) is the intermediate school district (ISD) for Antrim, Benzie, Grand Traverse, Kalkaska and Leelanau counties
- Supports local school districts and public school academies with:
  - Early Childhood
  - Special Education services
  - Career & Technical Education and Early College programming
    - Career Tech facility 880 Parsons Road, Traverse City
  - Professional Development
  - Technology, Business, Transportation & Communication services





#### **Special Education**

- Current 2-mill levy supports roughly 3,000 students (about 14% of region's total student population) with SE services annually
- 400+ SE staff serving region
  - 8 service area supervisors, 1 compliance monitor & 1 curriculum coordinator
  - ~ 200 evaluators and service providers
  - ~ 200 teachers, teacher assistants and support staff
- Early Childhood & Infant/Toddler Services
- 4 Center-based regional programs
  - Bridgeway
  - New Horizons
  - Transition Campus/Life Skills Center
  - Creekside School





#### What is the proposal?



- Restoration Millage:
  - 0.5 mill for 10 years (2023-32)
  - Would need approval from majority of all voters across the ISD
- Would allow North Ed to maintain existing 2-mill levy
  - Current levy generates \$27.5 million regionally to serve SE students
  - Millage is largest revenue source for Special Education fund
- Taxpayers would not see levied millage rate go above 2 mills





#### Why is this millage needed?

- To Support Students!
  - Stable funding allows high quality SE services for 3,000 students each year who have greatest needs
  - Legal obligation: Free Appropriate Public Education (FAPE)







### Why is this millage needed?

- Headlee Amendment Rollbacks
  - As property values increase faster than inflation, Headlee rollbacks decrease amount of millage levy
  - If property values continue rising, causing total millage rate to drop below 2 mills = less funding for SE services
- Only amount needed to maintain 2 mills would be levied
  - Proposal would offset future potential reductions, allowing full millage levy to be maintained at previously approved 2-mill level





#### What would the millage do?

- Support 3,000 Special Education students by funding:
  - SE services and programming in local districts and center-based classrooms
  - SE facilities
  - Necessary SE equipment purchases
  - SE staff professional development = More effective educators

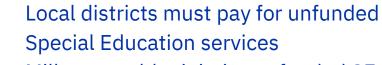






#### What would the millage do?

Support ALL students and communities



Millage would minimize unfunded SE costs, freeing up local district general fund dollars to fund a district's other priorities:

- Facilities used by community
- Improved programming and opportunities for ALL STUDENTS
- General operating expenses









#### **Impact at Benzie Central Schools**

- 186 students received Special Education services
- 16 (8 FTE) SE staff members serving
  Benzie
- \$387,765 in support of local district unfunded special education costs
- \$424,250 was supported by Benzie's general fund

#### Regional Special Education Support to Benzie

- **34** Benzie students served by North Ed center-based programs in 2020-21:
  - **9** Bridgeway
  - 5 Creekside School
  - 8 New Horizons
  - **10** Life Skills Center
- 2 Adult Community Experience (ACE) Other Services:
  - **3** Community Connection
  - **2** Early Childhood Services

Category of Eligibility	Benzie	North Ed	State
Autism	X	8.9%	10.9%
Cognitive Impairment	Χ	5.8%	8.4%
Early Childhood Developmental Delay	Χ	2.2%	3.7%
Emotional Impairment	5.4%	6%	5.3%
Hearing Impairment	X	1.3%	1.2%
Other Health Impairment	23.1%	20.4%	14.1%
Physical Impairment	0%	0.6%	0.7%
Severe Multiple Impairment	0%	2.1%	1.5%
Specific Learning Disability	32.8%	26.2%	27.1%
Speech/Language Impairment	28%	25.8%	26.4%
Traumatic Brain Injury	X	X	0.2%
Visual Impairment	0%	0.5%	0.4%

Data represents '20-21 | Some percentages may not add to 100% due to rounding. Data Source: MISchoolData.org dashboard | X represents service provided to fewer than 10 students and percentage is not defined to protect student confidentiality.






#### **More Information:**

Visit: tinyurl.com/NorthEdMillage

**Call:** 231.922.6200







# **Questions?**

